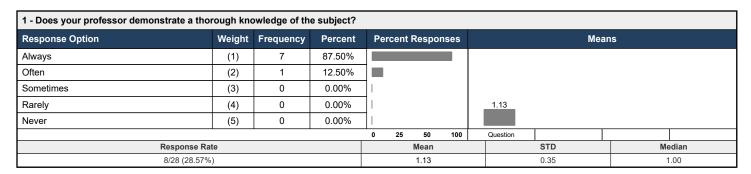
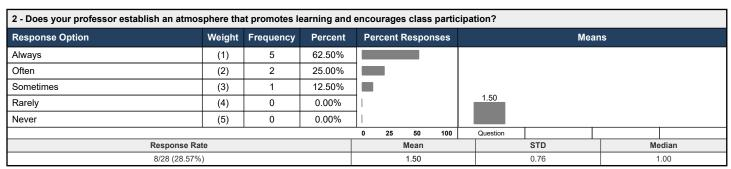
## Monroe College Student Evaluations - Winter 2019

Course: EC-203-01: MICROECONOMICS


Instructor: Valentinas Rudys \*
Response Rate: 8/28 (28.57 %)





3 - Is your professor clear when explaining assignments and coursework?												
Response Option	Weight	Frequency	Percent	Perce	ent Resp	onses		Means				
Always	(1)	6	75.00%									
Often	(2)	2	25.00%									
Sometimes	(3)	0	0.00%	1								
Rarely	(4)	0	0.00%	1				1.25				
Never	(5)	0	0.00%	1								
				0 2	25 50	100		Question				
Response Rate					Mean	1			STD	Me	edian	
8/28 (28.57%	)				1.25				0.46		1.00	

4 - Does your professor offer additional help outside of class time?									
Response Option	Weight	Frequency	Percent	Perce	nt Respo	onses		Mea	ns
Always	(1)	5	62.50%						
Often	(2)	2	25.00%						
Sometimes	(3)	1	12.50%						
Rarely	(4)	0	0.00%	]			1.50		
Never	(5)	0	0.00%	1					
				0 2	5 50	100	Question		
Response Rate					Mean			STD	Median
8/28 (28.57%)					1.50		0.76 1.00		



## Monroe College Student Evaluations - Winter 2019

**Course:** EC-203-01: MICROECONOMICS

Instructor: Valentinas Rudys \*
Response Rate: 8/28 (28.57 %)

6 - Would you recommend your professor to another student?											
Response Option	Weight	Frequency	Percent	Per	rcent l	Respor	nses		Mea	ins	
Yes	(1)	8	100.00%								
No	(2)	0	0.00%	]				1.00			
				0	25	50	100	Question			
Response Rate						Mean			STD	Me	edian
8/28 (28.57%)						1.00			0.00	1	.00

7 - Did the course content help strengthen your knowledge of the subject?													
Response Option	Weight	Frequency	Percent	Pe	Percent Responses			Means					
Yes	(1)	8	100.00%										
No	(2)	0	0.00%	]				1.00					
				0	25	50	100	Question					
Response Rate						Mean			STD	Me	edian		
8/28	3 (28.57%)			1.00				0.00		1.00			

8 - Did this course help develop your thinking and problem solving skills?												
Response Option	Weight	Frequency	Percent	Percent Responses			nses Means					
Yes	(1)	8	100.00%									
No	(2)	0	0.00%	]				1.00				
				0	25	50	100	Question				
Response Rate						Mean		STD		Median		
8/28 (28.57%)			1.00					0.00	1	1.00		

9 - Did this course meet your expectations pertaining to pace and rigor?													
Response Option	Weight	Frequency	Percent	Percent Responses			nses	ses Means					
Yes	(1)	8	100.00%										
No	(2)	0	0.00%	]				1.00					
				0	25	50	100	Question					
Response Rate						Mean		STD		Median			
8/28 (28.57%)			1.00				0.00		1.00				

10 - Please comment further about y	our experience in this course.
Response Rate	8/28 (28 57%)

- $\bullet$  The professor was very knowledgeable and good. made me reconsider my major to economics
- - Learned a lot about micro during this semester
- Microeconomics is a hard course however, Professor Rudy took his time and explain.
- I went in expecting something different and got more im a good way ofcourse.
- I feel that we learned a lot based on how real world functions with surplus and the supply and demand aspects which the professor did explain and made sure to give his full knowledge and understanding for us to look back and made the class interactive with group conversations. -J
- great professor
- Great professor.
- Overall I got a better grasp at how Microeconomics works in the difference between other economic topics